



CONTENTS



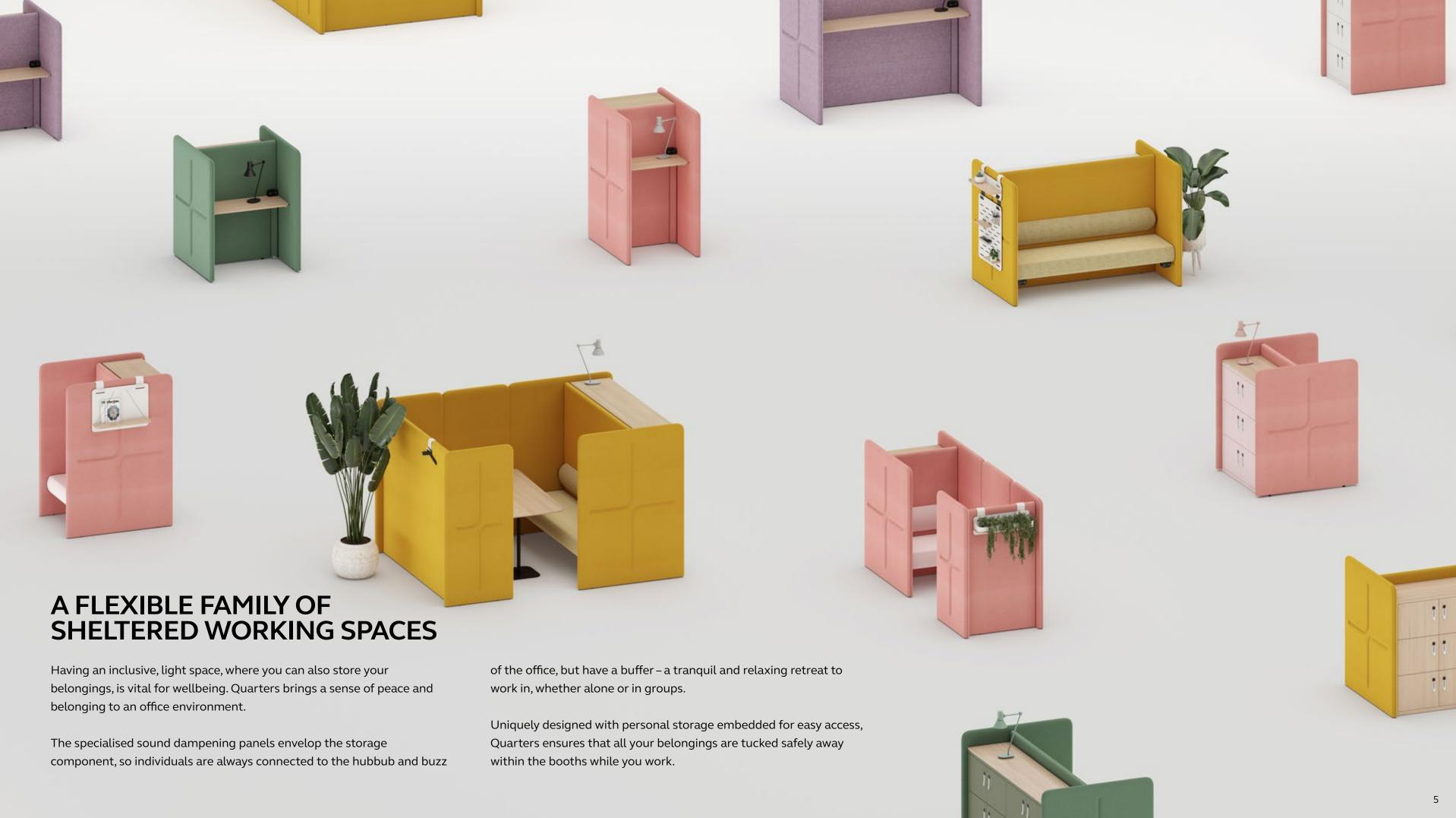






Quarters: a place to call your own

Developed to provide a haven away from the hustle and bustle of a busy workplace, Quarters creates a secluded space for individual focused work, a private place to take a call, or a cosy, comfortable meeting space for creative collaboration.



FEATURES

Each Quarters booth has been designed with the evolving workplace in mind. From the beautifully crafted panels, designed to reflect iconic Anglepoise lighting, to the addition of flexible storage and accessories, you can specify an acoustic booth to perfectly enhance your workspace.

Hover over each booth feature for more detail.







MEETING BOOTHS

BORATE

The modern office is changing. As we all adopt and adapt to new and flexible working patterns, workplaces will be used more and more for collaboration, face-to-face meetings, and lively hubs in which to build relationships.

Whether grabbing a coffee, catching up or working on a project, Quarters meeting booths provide relaxed privacy for creative collaboration of up to 6 people. Quarters' acoustic panels shield a noisy office space, ensuring that productivity and innovation can remain a priority, while still being connected with the rest of the office space.



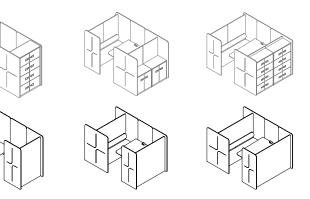


Face to face meeting spaces with soft seating benches and a meeting table

These multifunctional two, four and six person booths encourage collaboration whilst providing a subtle buffer to the rest of the office.

Below is just a selection of meeting booth options and their key features. Get in touch to discover the full range.

Download images | CAD | Revit files



Key Features

- Booths available in 2 heights and 4 widths
- Booth panels and bench seating are available in over 400 fabric colors. Visit our finishes page for more information
- Tabletops availOable in 8 laminates
- Acoustic panels tested to BS EN ISO 354:2003 Equivalent Sound Absorption Area and Object Sound Absorption Coefficient
- USB power
- Compatible with Anglepoise Type 80 wall, desk and ceiling lights
- + Range of steel and wood accessories available

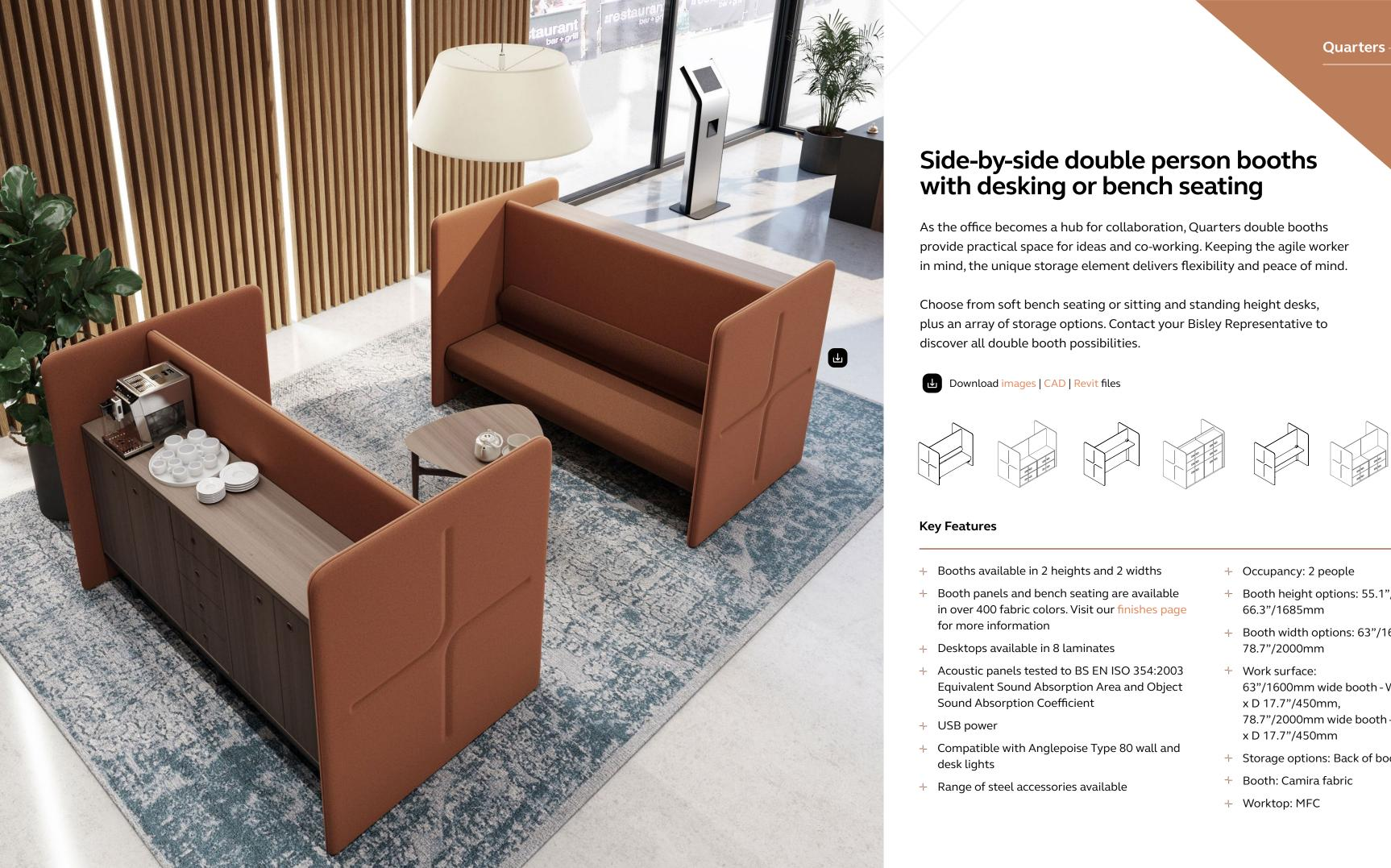
- + Occupancy: 2,4 or 6 people
- + Booth height options: 55.1"/1400mm or 66.3"/1685mm
- + Booth width options: 31.5"/800mm, 39.4"/1000mm, 63"/1600mm or 78.7"/2000mm
- + Work surface: 63"/1600mm wide booth - W 37.8"/960mm x D 47.2"/1200mm, 78.7"/2000mm wide booth - W 37.8"/960mm x D 63"/1600mm
- + Storage options: Left or right of booth
- + Booth and seating: Camira fabric
- + Worktop: MFC*
- + Table leg: Steel

DOUBLE BOOTHS

Quarters double booths have been designed with quiet conversations, impromptu one-to-ones and paired work in mind. Sheltered but not totally private, these side-by-side, sound dampened spaces provide just the right amount of buffer for maximum co-working productivity.

MEET





- + Booth height options: 55.1"/1400mm or
- + Booth width options: 63"/1600mm or
- 63"/1600mm wide booth W 63.1"/1604mm 78.7"/2000mm wide booth - W 78.9"/2004mm
- + Storage options: Back of booth

SINGLE BOOTHS

40CUS

A place of seclusion in a busy modern office, single Quarters booths provide a calm and quiet space for focus. The acoustic panels help zone out external noise, so you can concentrate in peace, and cocoon yourself away while still touching base with your surroundings.



Single person booths with desking or soft seating

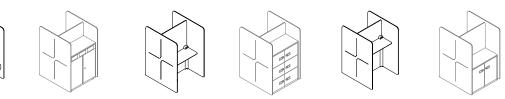


Key Features

- Booths available in 2 heights and 2 widths
- Booth panels and bench seating are available in over 400 fabric colors. Visit our finishes page for more information
- Desktops available in 8 laminates
- Acoustic panels tested to BS EN ISO 354:2003 Equivalent Sound Absorption Area and Object Sound Absorption Coefficient
- USB power
- Range of steel accessories available

When you need to focus, Quarters single booths provide a private, quiet space with everything you need for maximum productivity. With embedded storage for easy access, power and acoustic panels, concentrated work becomes easy within a bustling office environment.

Download images | CAD | Revit files



Compatible with Anglepoise Type 80 wall and desk lights

- + Occupancy: 1 person
- Booth height options: 55.1"/1400mm or 66.3"/1685mm
- Booth width options: 31.5"/800mm or 39.4"/1000mm
- Work surface: 31.5"/800mm wide booth - W 31.7"/804mm x D 17.7"/450mm, 39.4"/1000mm wide booth - W 39.5"/1004mm x D 17.7"/450mm
- Storage options: Back of booth
- Booth: Camira fabric
- + Worktop: MFC

ANGLEPOISE

Two iconic British brands, Bisley and Anglepoise, come together to create Quarters. Combining heritage, practicality and style for the agile worker of today.

Since its inception in 1932, the Anglepoise lamp has achieved iconic status and is recognised all around the world.

Over the years, the Anglepoise lamp has been developed under the careful watch of the founding Terry family, without ever losing sight of unique, characterful form.

In his 90th year Kenneth Grange, notorious British industrial product designer, invented Type 80, a contemporary lighting collection. Precision engineered to deliver style, ease of use and consistency across the collection.

With over 160 years of expertise between them, Bisley and Anglepoise collaborate to launch Quarters. Each booth reflects Anglepoise's worldrenowned design, with the radius of the soft panels and stitch detailing matching the iconic Type 80 lampshade.

Sitting elegantly within the booths to provide extra lighting whilst you work, Anglepoise provides the perfect environment to settle and focus.

Anglepoise Type 80 lighting is available in the following four colors:







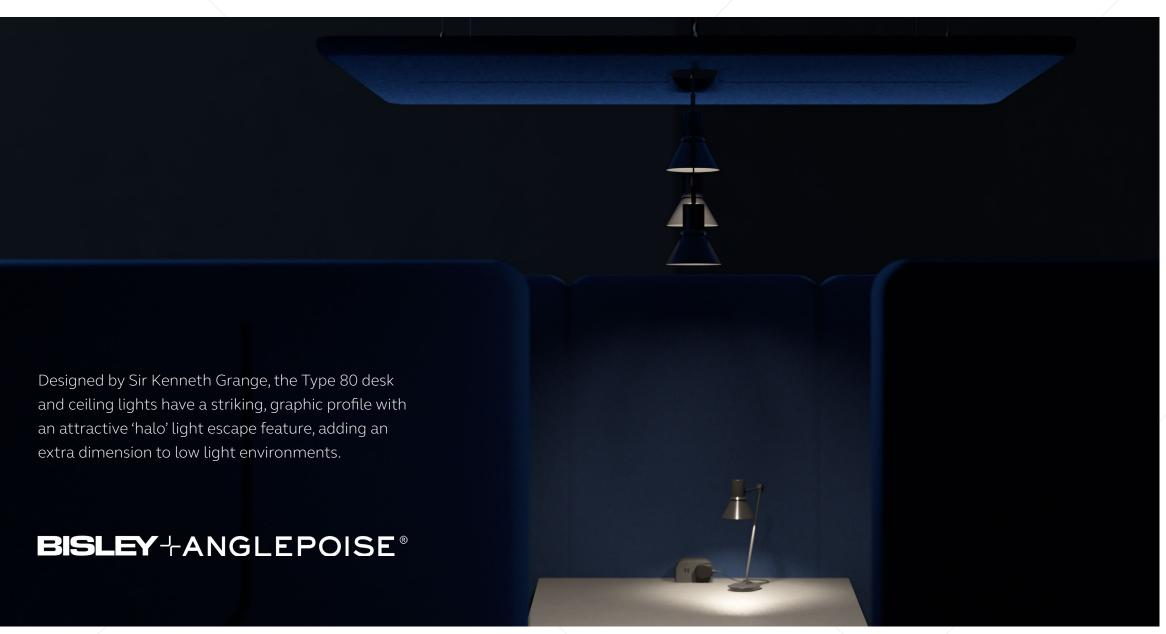


Matte Black

Grey Mist

Rose Pink

Pistachio Green



Type 80 Pendant

Matt painted with an aluminium finish.

Dimensions

- + Shade diameter: 5.7"/14.5cm
- + Shade height: 8.1"/20.6cm
- + Ceiling rose diameter: 3.5"/9cm
- + Cable length: 59"/150cm
- + Compatible with the Cloud accessory



Type 80 Desk Lamp

Matt painted with an aluminium shade, cast iron base with aluminium cover and integrated shade switch.

Dimensions

- + Shade diameter: 5.7"/14.5cm
- + Shade height: 6.3"/16cm
- + Max reach: 27.6"/70cm (from base to shade)
- + Base size: 6.9"/17.5cm x 4.9"/12.5cm
- + Cable length: 74.8"/190cm





STORAGE

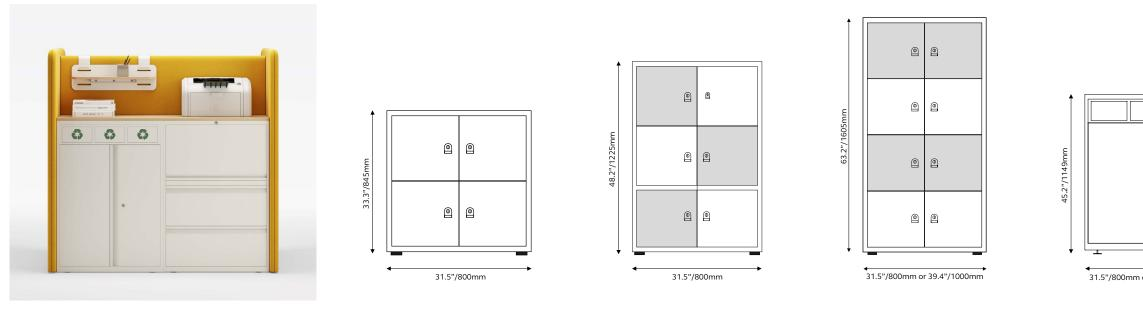
Having an inclusive, light space, where you can also store your belongings, is vital for wellbeing in any modern office environment. Uniquely designed with bespoke storage embedded for easy access, Quarters ensures that all your belongings are tucked safely away within the booths while you work.

STORAGE OPTIONS FOR QUARTERS BOOTHS

Quarters can accommodate any of our storage solutions available in 31.5"/800, 39.4"/1000, 63"/1600 or 78.7"/2000mm wide. There is a huge array of options, meaning you can choose the type of storage to best suit your needs. Whether that's personal storage lodges or traditional storage cupboards and drawers, finished in wood or steel.

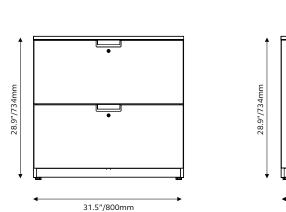
Here is just a selection of storage options you can specify. Don't forget our team are on hand to help you choose the best option for you.

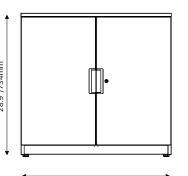
LateralFile



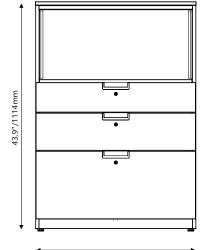
Be



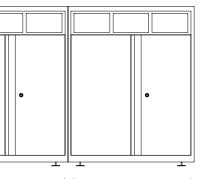




31.5"/800mm

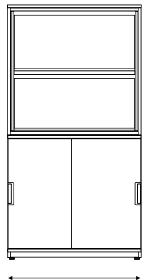


31.5"/800mm



31.5"/800mm or 39.4"/1000mm 31.5"/800mm or 39.4"/1000mm

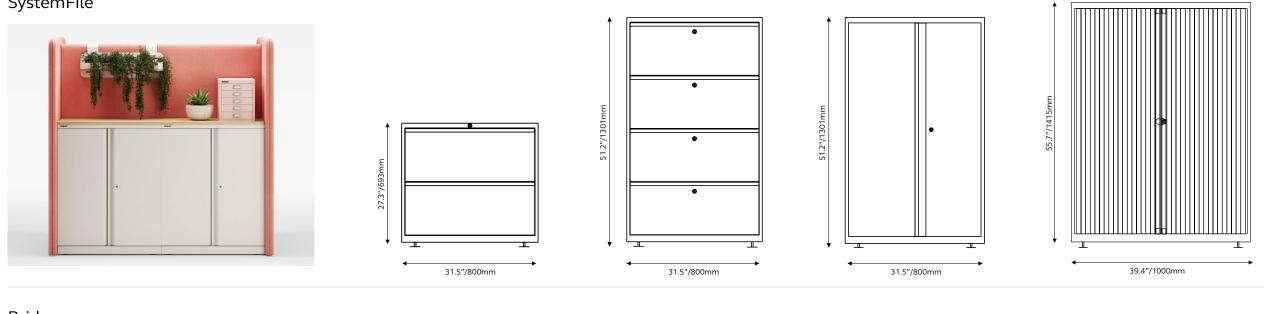
The LateralFile range is stylish and high-quality, with a seamfree design and soft- close double-skin doors. With a strong reputation and a timeless aesthetic appeal, LateralFile is the first choice for architects, designers and end users around the world.



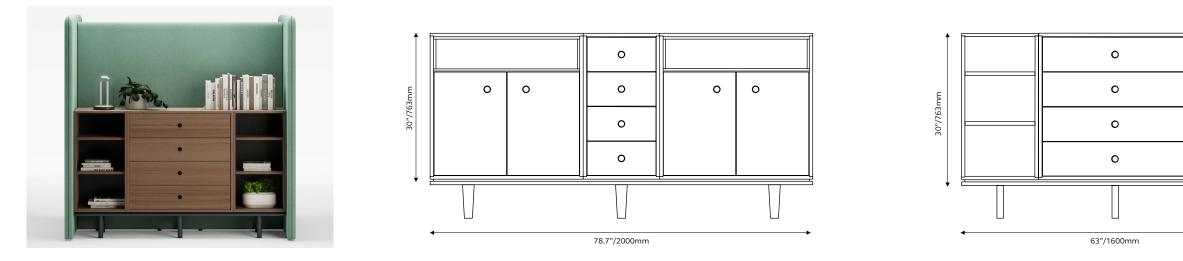
Inspired by the need for a versatile and open working environment, Be offers perfect, varied combinations for a mix of interchangeable work spaces.

31.5"/800mm

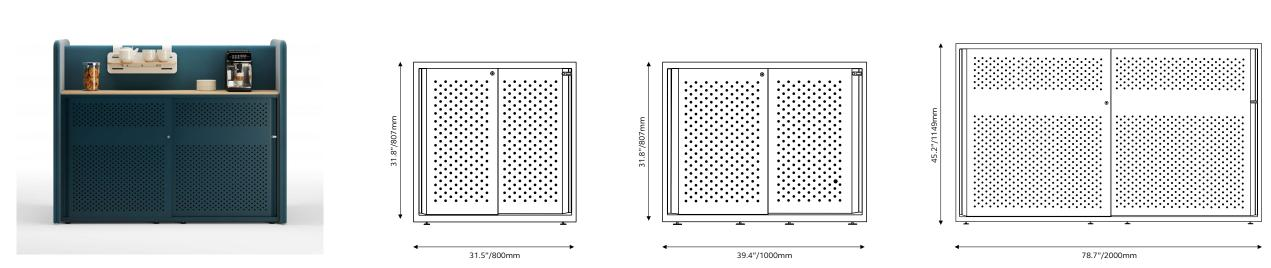
SystemFile



Bridge



Glide



Quarters - Storage options

From drawers and cupboards, to tambour doors and combination units, SystemFile fits the needs of the modern workplace. Flexible and affordable, SystemFile looks great in any environment.

Inspired by the traditional meeting room credenza, but reimagined for the contemporary office and work styles, Bridge connects flexible spaces together.

This innovative unit combines clean, unbroken lines with thoughtful details that ensure the sliding doors really do glide. With door options offering acoustic dampening, this is an ideal, space-saving system for open plan work environments.

LOCK OPTIONS


Our wide range of secure locking options gives all employees - whether permanent, mobile or nomadic – a sense of control, peace of mind and belonging while at work.

There is a variety of solutions to choose from. Wireless and hard-wired smart locks are compatible with the latest remote access technology, putting you in complete control. Or, more traditional key and combination locks are a great solution for visitors and shared storage spaces.

Speak to us about your locking requirements and we can recommend a solution to best suit your needs.









Wireless Smart Locks (RFID)

Wirelessly connected for efficiency and seamless worldwide integration, the latest smart locking technology allows management to remotely assign and manage users, access audit and analytics reports, schedule auto lock/ unlock and receive instant alarm alerts.

Working hand-in-hand with attractive swipe RFID or keypad operated locks, this option is recommended for our premium storage ranges.

Hard-wired Smart Locks

Hard-wired smart locks are discreet in appearance but offer convenient benefits with the management hardware and app packages available. The terminal can be fitted to a surface or embedded directly into a bank of lockers, streamlining locker management by operating with different credentials or even pre-existing staff-ID cards. The management software offers a real time audit trial, utilization reports and the possibility to assign lockers from mobile devices.

E4 Digital Locks

Suitable for both shared and assigned use, the E4 Digital Lock is an attractive solution with highly secure four to sevendigit codes and both visible and audible indicators.

The locks are also compatible with a mobile app to manage power and user credentials, amongst other remote features.



M3 Mechanical Locks (Assigned use)

Suitable for a wide range of Bisley products, the M3 Mechanical Lock is ideal for a single user, with secure four-digit codes, integrated scramble feature and master key for management override.



M2 Mechanical Locks (Shared use)

All the benefits of the M3 Mechanical Lock, but more suited to public use with new user codes easily set up each time the lock is open.

00 BETTEI

ACCESSORIES

Enhance your Quarters booth with a range of specially developed steel and wood accessories, designed to hook snugly over the acoustic paneling.



ACCESSORIES

The expandable ladder system means you can mix and match your accessories to suit each booth. Whether that's meeting booth essentials, or creating a cosy solo booth with attachments for mood boosting biophilia.

Link up whiteboards, shelving, coat hangers and planters, all available in our widest paint palette so you can get creative with color and design a booth with everything you need to hand.




















- 01 The Cloud
 02 Coat hook
 03 Shelf
 04 Shelf and accessory combination
 05 Perforated panel combination
 06 Perforated panel with accessories
- 07 Planter shelf
 08 Small whiteboard
 09 Magazine shelf
 10 Large perforated panel and accessories
 11 Whiteboard and shelf





FINISHES

Design a booth to seamlessly match your aesthetic or experiment with our huge range of finish options to create a beautiful statement within your workspace!



Finishes

Fabric finishes

There are over 400 fabrics to choose from, so we have selected 20 that compliment some of our most popular paint colors as a helpful guide. Please contact your Bisley Representative for information on all the fabrics available.

Gabriel Bond,

63084

Gabriel Tonal,

2495-66184

Camira

Synergy Frame LDS22

Camira Era 170,

Aeon CSX20

Camira Lucia,

Lobster, YB087

Camira Nexus,

Petrol UNY10

Camira Blazer

Goldsmith

CUZ39

Camira Blazer

Camphill CUZ1K

Gabriel Just

2494-62087

Gabriel Bond

65099

Blazer Lite

Retreat, LTH39

Acoustic panels and bench seating



(70) Vision palette







LDS35





529







Storage doors

💿 Vision palette

Chalk AB9

Dijon BQ5

Bisley Pink BR4

Prussian BP7



Verona Cherry 019

Ellmau Beech 016

Natural Mandal Maple 006

Shorewood Natural Kendal Oak 018

Natural Carini Walnut 645

Black 574

Platinum White 562



AG9



Visit bisley.com to find out more, or contact your Bisley Representative for more information on the Quarters range.

Get in touch www.bisley.com/get-in-touch

www.bisley.com

